

Modular Cooking Range Line EVO900 4-Burner Gas Boiling Top, 10 kW

ITEM #	
MODEL #	
NAME #	
SIS#	
AIA #	



392003 (Z9GCGH4S0M)

4-burner (10 kW each) gas boiling top

Short Form Specification

<u>Item No.</u>

To be installed on open base installations, bridging supports or cantilever systems. High efficiency flower flame burners with continuous power regulation and optimized combustion. Flame failure device as standard on burners to protect against accidental extinguishing. Exterior panels of unit in stainless steel with Scotch Brite finish. Pan supports in heavy duty stainless steel. Extra strength work top in heavy duty 2 mm stainless steel. Right-angled side edges to allow flush-fitting junction between units.

Main Features

- Unit to be mounted on open base cupboards, bridging supports or cantilever systems.
- The four 10 kW high efficiency burners are available in 100 mm diameter with continuous power regulation from 2.2 kW to 10 kW.
- Gas appliance supplied for use with natural or LPG gas, conversion jets supplied as standard.
- Large sized pan support in cast iron (stainless steel as option) with long center fins to allow the use of the largest down to the smallest pans.
- Burners with optimized combustion.
- Flame failure device on each burner protects against gas leakage when accidental extinguishing of the flame occurs.
- Protected pilot light.
- The special design of the control knob system guarantees against water infiltration.
- IPX5 water protection.
- Control knobs provide smooth, continuous rotation from min to max power level.
- Suitable for countertop installation.

Construction

- All exterior panels in Stainless Steel with Scotch Brite finishing.
- AISI 304 stainless steel worktop, 2mm thick.
- Model has right-angled side edges to allow flush fitting joints between units, eliminating gaps and possible dirt traps.
- · Pan supports in stainless steel.
- Unit is 900mm deep to give a larger working surface

Sustainability

 EvoFlame model available to save up to 20% on gas >>> 392641 (according to internal test performed in Electrolux Professional R&D Laboratory).

APPROVAL:



Modular Cooking Range Line EVO900 4-Burner Gas Boiling Top, 10 kW

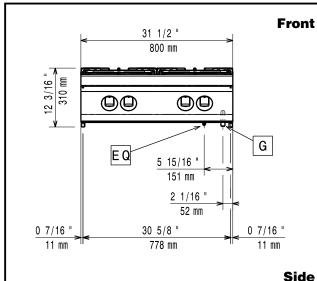
Optional Accessories

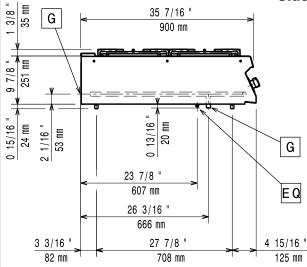
Optional Accessories		
 Junction sealing kit 	PNC 206086	
 Draught diverter, 150 mm diameter 	PNC 206132	
 Matching ring for flue condenser, 150 mm diameter 	PNC 206133	
 Support for bridge type installation, 800 mm 	PNC 206137	
 Support for bridge type installation, 1000 mm 	PNC 206138	
 Support for bridge type installation, 1200 mm 	PNC 206139	
 Support for bridge type installation, 1400 mm 	PNC 206140	
 Support for bridge type installation, 1600 mm 	PNC 206141	
 Side handrail for right/left hand 	PNC 206165	
• Frontal handrail 800 mm	PNC 206167	
 Single burner smooth plate for direct cooking - fits frontal burners only 	PNC 206171	
 Single burner ribbed plate for direct cooking - fits frontal burners only 	PNC 206172	
 Large handrail (portioning shelf) 800 mm 	PNC 206186	
 Frontal handrail 1200 mm 	PNC 206191	
 Frontal handrail 1600 mm 	PNC 206192	
 Pair of cast iron grids for gas ranges and boiling tops 	PNC 206208	
• Flue condenser for 1 module, 150 mm diameter	PNC 206246	
 Water column with swivel arm (water column extension not included) 	PNC 206289	
 Water column extension 	PNC 206290	
 Stainless steel grid for 2 burners 	PNC 206298	
 Chimney upstand, 800 mm 	PNC 206304	
• 2 side covering panels, height 250 mm, depth 900 mm	PNC 206321	
 Wok pan support for open burners (EV0700/900) 	PNC 206363	
 Kit town gas nozzles (G150) for EV0900 gas range 	PNC 206384	
Kit G.25.3 (NI) gas nozzles for 900 top gas cookers	PNC 206457	
Pressure regulator for gas units	PNC 927225	

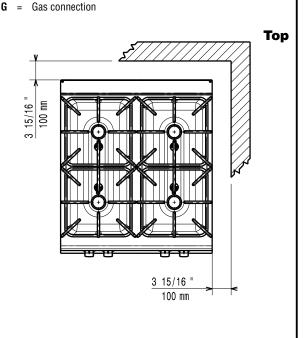




Modular Cooking Range Line EVO900 4-Burner Gas Boiling Top, 10 kW







Gas

Gas Power:

392003 (Z9GCGH4S0M) 40 kW

Standard gas delivery: Natural Gas G20 (20mbar)

LPG;Natural Gas Gas Type Option:

Gas Inlet: 1/2"

Key Information:

Front Burners Power:

Certification group:

ISO 9001; ISO 14001 - ISO 9001; ISO 14001 kW

Back Burners Power: 10 - 10 kW **Back Burners Dimension - mm** Ø 100 Ø 100 Front Burners Dimension - mm Ø 100 Ø 100

Net weight: 79 kg Shipping weight: 55 kg Shipping height: 530 mm Shipping width: 1010 mm Shipping depth: 860 mm **Shipping volume:** 0.46 m³

If appliance is set up or next to or against temperature sensitive furniture or similar, a safety gap of approximately 150 mm should be maintained or some form of heat insulation fitted.

N9CG



