

Modular Cooking Range Line EVO900 800mm Electric Fry Top, Smooth Brushed Chrome Horizontal Plate

ITEM #
MODEL #
NAME #
SIS #
AIA#





392400 (Z9IINDAOMEA)

Full module electric fry top with smooth brushed chrome cooking plate, horizontal, thermostatic control, scraper and stopper included

392399 (Z9IINIAOMEA)

Full module electric fry top with smooth brushed chrome cooking plate, horizontal, 230V, thermostatic control, scraper and stopper included

Short Form Specification

<u>Item No.</u>

Smooth cooking surface in brushed chrome. Temperature range from 120°C to 280°C. To be installed on open base installations, bridging supports or cantilever systems. Removable drawer below the cooking surface for the collection of grease and fat. Body and work top of unit entirely in stainless steel with Scotch Brite finish. Extra strength work top in heavy duty 2 mm stainless steel. Right-angled side edges to allow flush-fitting junction between units.

Main Features

- Unit to be mounted on open base cupboards, bridging supports or cantilever systems.
- Large drain hole on cooking surface permits the draining of fat into large 1 liter collector placed under the cooking surface.
- Electric elements in incoloy positioned under the cooking plate.
- Safety thermostat and thermostatic control.
- Units have separate controls for each half module of the cooking surface.
- Stainless steel high splash guards on the rear and sides of cooking surface. Splash guards can be easily removed for cleaning and are dishwasher-safe.
- The special design of the control knob system guarantees against water infiltration.
- IPX5 water protection.
- Temperature range from 120° up to 280°C.
- Rough brushed chrome surface is highly resistant to scratches and facilitates cleaning operations at the end of the day.
- Scraper for smooth plate included as standard.
- · Suitable for countertop installation.

Construction

- All exterior panels in Stainless Steel with Scotch Brite finishing.
- AISI 304 stainless steel worktop, 2mm thick.
- Model has right-angled side edges to allow flush fitting joints between units, eliminating gaps and possible dirt traps.
- Unit is 900mm deep to give a larger working surface area
- Cooking surface 15mm thick brushed chrome for optimum grilling results and ease of use.
- Cooking surface completely smooth.

П



Modular Cooking Range Line EVO900 800mm Electric Fry Top, Smooth Brushed Chrome Horizontal Plate

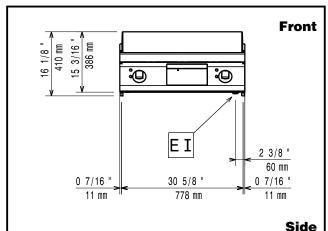
Included Accessories

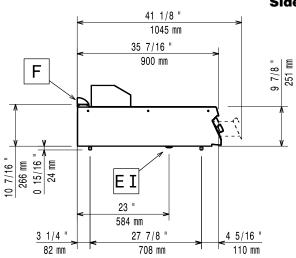
• 1 of Scraper for smooth plate for fry tops	PNC 164255	
• 1 of Stopper for fry top horizontal plate	PNC 206296	
Optional Accessories		
Scraper for smooth plate for fry tops	PNC 164255	П
Junction sealing kit	PNC 206086	
 Support for bridge type installation, 800 	PNC 206137	
mm	1110 200107	_
• Support for bridge type installation, 1000	PNC 206138	
mm		
 Support for bridge type installation, 1200 mm 	PNC 206139	
• Support for bridge type installation, 1400	PNC 206140	
mm	FING 200140	_
• Support for bridge type installation, 1600	PNC 206141	
mm		
 Side handrail for right/left hand 	PNC 206165	
 Frontal handrail 800 mm 	PNC 206167	
• Large handrail (portioning shelf) 800 mm	PNC 206186	
 Frontal handrail 1200 mm 	PNC 206191	
 Frontal handrail 1600 mm 	PNC 206192	
 Stopper for fry top horizontal plate 	PNC 206296	
Chimney upstand, 800 mm (only for	PNC 206304	
392400)	DNIQ 000004	
 2 side covering panels, height 250 mm, depth 900 mm 	PNC 206321	
 Grease/oil container kit for frytops 	PNC 206346	
 Chimney grid net, 400mm 	PNC 206400	
 Water drain for full module fry top 	PNC 216153	



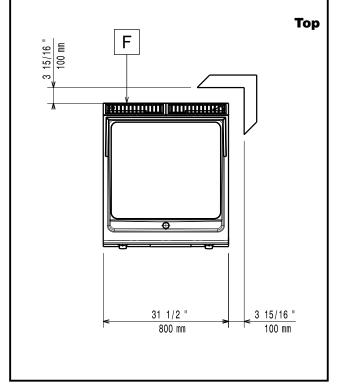


Modular Cooking Range Line EVO900 800mm Electric Fry Top, Smooth **Brushed Chrome Horizontal Plate**





EI = Electrical inlet (power) **EQ** = Equipotential screw



Electric

Supply voltage:

392400 (Z9IINDAOMEA) 380-400 V/3 ph/50/60 Hz 392399 (Z9IINIAOMEA) 230 V/3 ph/50/60 Hz

Total Watts: 15 kW

Predisposed for:

380-400V 3~ 50/60Hz

392400 (Z9IINDAOMEA) 13,5-15kW

Key Information:

Cooking surface width:	730 mm
Cooking surface depth:	700 mm
Working Temperature MIN:	120 °C
Working Temperature MAX:	280 °C
External dimensions, Width:	800 mm
External dimensions, Depth:	900 mm
External dimensions, Height:	250 mm
Net weight:	105 kg
Shipping weight:	
392400 (Z9IINDAOMEA)	101 kg
392399 (Z9IINIAOMEA)	120 kg
Shipping height:	
392400 (Z9IINDAOMEA)	580 mm
392399 (Z9IINIAOMEA)	540 mm
Shipping width:	1020 mm
Shipping depth:	860 mm
Shipping volume:	
392400 (Z9IINDAOMEA)	0.51 m ³
392399 (Z9IINIAOMEA)	0.47 m ³

If appliance is set up or next to or against temperature sensitive furniture or similar, a safety gap of approximately 150 mm should be maintained or some form of heat insulation fitted.

