

# ZANUSSI PROFESSIONAL

### Modular Cooking Range Line EVO900 Full Module Electric Fry Top, Smooth Polished Chrome Plate

ITEM #	
MODEL #	
NAME #	
SIS #	
ΛΙΛ #	



392073 (Z9FTEHCS00)

Electric fry top with polished chrome smooth sloped cooking plate, thermostatic control, splashback and scraper included, full module

392176 (Z9FTEHCS0N)

Electric fry top with polished chrome smooth sloped cooking plate, thermostatic control, splashback and scraper included-230V

# **Short Form Specification**

#### Item No.

Smooth polished chrome cooking surface. To be installed on open base installations, bridging supports or cantilever systems. Removable drawer below the cooking surface for the collection of grease and fat. Body and work top of unit entirely in stainless steel with Scotch Brite finish. Extra strength work top in heavy duty 2 mm stainless steel. Right-angled side edges to allow flush-fitting junction between units.

#### **Main Features**

- Unit to be mounted on open base cupboards, bridging supports or cantilever systems.
- Large drain hole on cooking surface permits the draining of fat into large 1 liter collector placed under the cooking surface.
- Electric elements in incoloy positioned under the cooking plate.
- · Safety thermostat and thermostatic control.
- Units have separate controls for each half module of the cooking surface.
- Stainless steel high splash guards on the rear and sides of cooking surface. Splash guards can be easily removed for cleaning and are dishwasher-safe.
- The special design of the control knob system guarantees against water infiltration.
- · IPX5 water protection.
- Temperature range from 120° up to 280°C.
- Polished chromium surface avoids the mixing of flavors when passing from one type of food to another.
- · Suitable for countertop installation.

### Construction

- All exterior panels in Stainless Steel with Scotch Brite finishing.
- AISI 304 stainless steel worktop, 2mm thick.
- Model has right-angled side edges to allow flush fitting joints between units, eliminating gaps and possible dirt trans.
- Unit is 900mm deep to give a larger working surface area.
- · Cooking surface completely smooth.
- Cooking surface 15mm thick polished chrome for optimum grilling results and ease of use.

APPROVAL:



# Modular Cooking Range Line EVO900 Full Module Electric Fry Top, Smooth Polished Chrome Plate

### **Included Accessories**

• Water drain for full module fry top

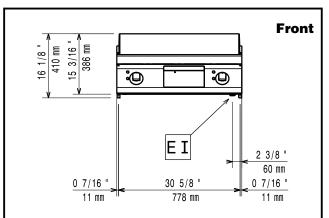
• 1 of Scraper for smooth plate for fry tops	PNC 164255	
<b>Optional Accessories</b>		
Scraper for smooth plate for fry tops	PNC 164255	
<ul> <li>Junction sealing kit</li> </ul>	PNC 206086	
• Support for bridge type installation, 800 mm	PNC 206137	
• Support for bridge type installation, 1000 mm	PNC 206138	
• Support for bridge type installation, 1200 mm	PNC 206139	
• Support for bridge type installation, 1400 mm	PNC 206140	
• Support for bridge type installation, 1600 mm	PNC 206141	
Side handrail for right/left hand	PNC 206165	
<ul> <li>Frontal handrail 800 mm</li> </ul>	PNC 206167	
• Large handrail (portioning shelf) 800 mm	PNC 206186	
Frontal handrail 1200 mm	PNC 206191	
Frontal handrail 1600 mm	PNC 206192	
<ul> <li>2 side covering panels, height 250 mm, depth 900 mm</li> </ul>	PNC 206321	
Grease/oil container kit for frytops	PNC 206346	
Chimney grid net, 400mm	PNC 206400	

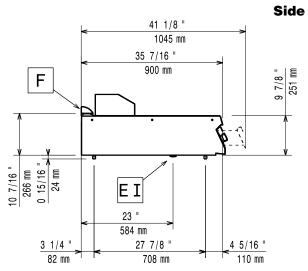
PNC 216153



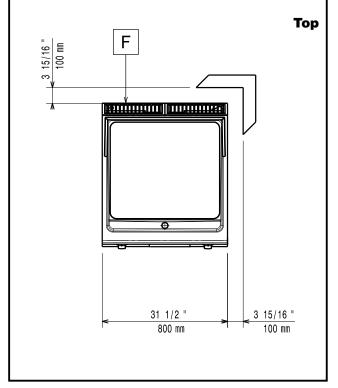


### Modular Cooking Range Line EVO900 Full Module Electric Fry Top, Smooth Polished Chrome Plate





EQ = Electrical inlet (power)
EQ = Equipotential screw



### **Electric**

Supply voltage:

**392073 (Z9FTEHCS00)** 380-400 V/3 ph/50/60 Hz **392176 (Z9FTEHCS0N)** 230 V/3 ph/50/60 Hz

**Electrical power max.:** 15 kW **Total Watts:** 15 kW

Predisposed for:

380-400V 3~ 50/60Hz 13,5-15kW

**392073 (Z9FTEHCS00)** 13,5-15kW

### **Key Information:**

Cooking surface width:	730 mm
Cooking surface depth:	700 mm
Working Temperature MIN:	120 °C
Working Temperature MAX:	280 °C
External dimensions, Width:	800 mm
External dimensions, Depth:	900 mm
External dimensions, Height:	250 mm
Net weight:	
392073 (Z9FTEHCS00)	90.5 kg
392176 (Z9FTEHCSON)	105 kg
Shipping weight:	
392073 (Z9FTEHCS00)	100 kg
392176 (Z9FTEHCSON)	120 kg
Shipping height:	540 mm
Shipping width:	
392073 (Z9FTEHCS00)	1020 mm
392176 (Z9FTEHCSON)	900 mm
Shipping depth:	
392073 (Z9FTEHCS00)	860 mm
392176 (Z9FTEHCSON)	1020 mm
Shipping volume:	
392073 (Z9FTEHCS00)	$0.47 \; m^3$
392176 (Z9FTEHCSON)	$0.5 \; m^3$
Certification group:	
392073 (Z9FTEHCS00)	N9RE
392176 (Z9FTEHCSON)	N9RE1

If appliance is set up or next to or against temperature sensitive furniture or similar, a safety gap of approximately 150 mm should be maintained or some form of heat insulation fitted.



Modular Cooking Range Line EVO900 Full Module Electric Fry Top, Smooth Polished Chrome Plate